START HERE



HEARPHONES[™] CONVERSATION-ENHANCING HEADPHONES

Please read and keep all safety and use instructions.



SET UP ON YOUR SMARTPHONE

Apple users: Download the Bose Hear app from the App store.

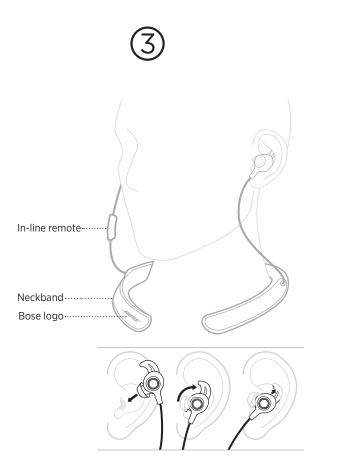
NOTE: You can also use an iPad or iPod Touch for setup.

Android users: Download the Bose Hear app from the Google Play store.

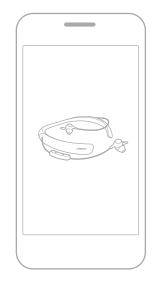
POWER ON THE HEARPHONES™

Press the Power/Bluetooth button.

When powered on for the first time, the battery light glows and the *Bluetooth* light blinks blue.







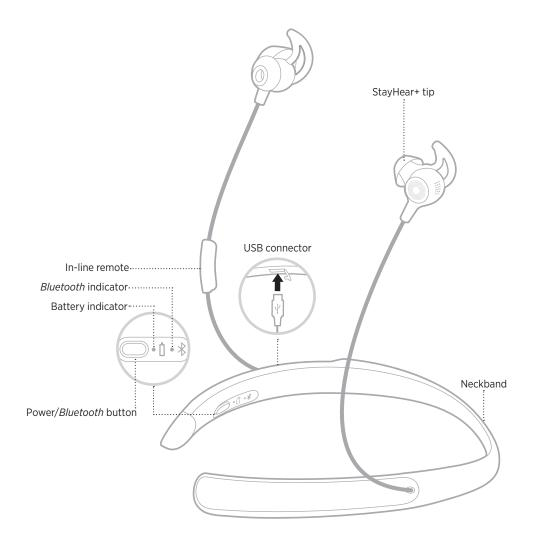
WEAR THE HEARPHONES™

- A. Place the neckband around your neck.
 - **Note:** Make sure the in-line remote is on your right and the Bose logo is upright.
- B. Insert the earbuds in each ear.
 - **Note:** To learn more about how to find the right size StayHear+ tip, see page 5.

USE THE BOSE HEAR APP TO COMPLETE SETUP

- A. Open the Bose Hear app.
- B. Follow the app instructions to connect your Hearphones[™].

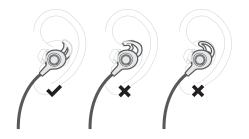
HEARPHONES[™] COMPONENTS



PROPER STAYHEAR+ TIP FIT

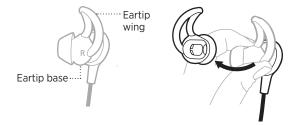
The headphones come with medium sized StayHear+ tips attached to the earbuds and small and large tips included in the box. If the medium eartip feels too loose, try the large eartip. If the eartip feels too tight, try the small eartip.

Note: All ears are different. It's even possible that your ears are different sizes, so you'll want to experiment until you find the size that's just right.

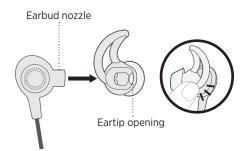


CHANGE THE STAYHEAR+ TIP (IF NEEDED)

A. Hold the earbud with one hand, and with the other, gently peel the eartip base off of the earbud.
Note: To prevent tearing, do NOT pull on the eartip wing.

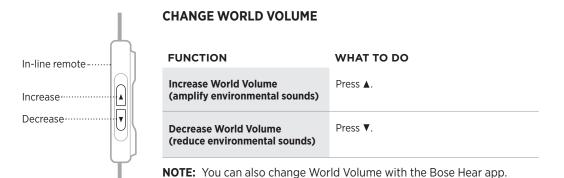


B. Slide the earbud nozzle into the opening of the new eartip, then snap it into place.





CONTROL WORLD VOLUME AND DIRECTIVITY

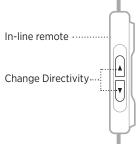


CHANGE DIRECTIVITY

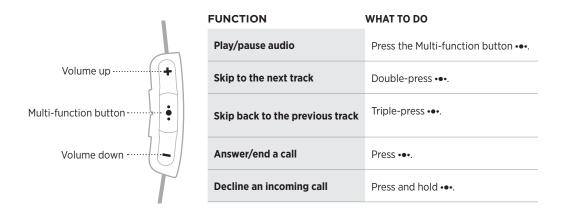
Press \blacktriangle and \checkmark simultaneously until you hear the tone for your preferred mode.

	DIRECTIVITY MODE	DESCRIPTION
	Everywhere (low tone)	Hear sounds from all directions.
	Front (medium tone)	Concentrate on a conversation with more than one person and reduce noise from behind.
	Focused (high tone)	Focus on a conversation with someone in a noisy environment.

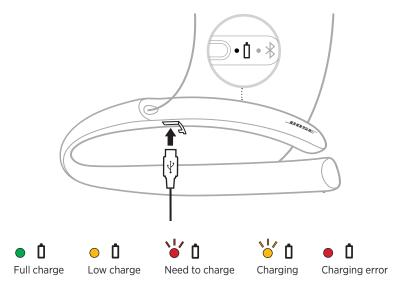
NOTE: You can also change Directivity with the Bose Hear app.



CONTROL MEDIA PLAYBACK AND CALL FUNCTIONS



CHARGE YOUR HEARPHONES™



7 ENGLISH

Please read and keep all safety and use instructions.

Refer to the owner's guide for more information about your Bose® Hearphones™ (including accessories and replacement parts) at global.Bose.com/Support/Hearphones or contact Bose customer service for a printed copy. Visit: global.Bose.com/Support/Hearphones for how-to videos.

WARNINGS/CAUTIONS:

- Use caution and follow applicable laws regarding mobile phone and headphone use if using the headphones for calls while driving. Some jurisdictions impose specific limitations, such as single earpiece configuration, on the use of such products while driving. Do NOT use the headphones for any other purpose while driving.
- Do NOT use the headphones with World Volume below 0 or with "Focused" or "Front" microphone directivity selected whenever the inability to hear surrounding sounds may present a danger to yourself or others (for example, while riding a bicycle or walking in or near traffic, a construction site or railroad tracks).
- Where appropriate, adjust the headphones to ensure you can hear surrounding sounds, including alarms and warning signals.
- Be aware of how sounds that you rely on as reminders or warnings may vary in character when using the headphones.
- Be aware that it may be more difficult to identify where a sound is coming from when using the headphones, particularly in "Focused" or "Front" directivity.
- Do NOT use the headphones at a high volume for any extended period.
- To avoid hearing damage, use your headphones at a comfortable, moderate volume level.
 Turn the volume down on your device before placing the headphones in/on
- your ears, then turn the volume up gradually until you reach a comfortable listening level.
- Do NOT use the headphones if they emit any loud unusual noise. If this happens, turn the headphones off and contact Bose® customer service.
- Do NOT submerge or expose the headphones for extended period to water, or wear while
 participating in water sports, e.g., swimming, waterskiing, surfing, etc.
- Remove headphones immediately if you experience a warming sensation or loss of audio.

Contains small parts which may be a choking hazard. Not suitable for children under age 3.

This product contains magnetic material. Consult your physician on whether this might affect your implantable medical device.

- · Do NOT make unauthorized alterations to this product.
- Use this product only with an agency approved power supply which meets local regulatory requirements (e.g., UL, CSA, VDE, CCC).
- Do NOT expose products containing batteries to excessive heat (e.g. from storage in direct sunlight, fire or the like).

Regulatory Information

This is not a hearing instrument or hearing aid as defined in the Hearing Instrument Consumer Protection Act of Illinois, but a personal amplifier and not intended to replace a properly fitted and calibrated hearing instrument. Note: This equipment has been tested and found to comply with the limits for a Class B digital device, pursuant to Part I5 of the FCC Rules. These limits are designed to provide reasonable protection against harmful interference in a residential installation. This equipment generates, uses, and can radiate radio frequency energy and, if not installed and used in accordance with the instructions, may cause harmful interference to radio communications. However, there is no guarantee that interference will not occur in a particular installation. If this equipment does cause harmful interference to radio or relevision reception, which can be determined by turning the equipment off and on, the user is encouraged to try to correct the interference by one or more of the following measures:

- Reorient or relocate the receiving antenna.
- Increase the separation between the equipment and receiver.
- Connect the equipment into an outlet on a circuit different from that to which the receiver is connected.
- · Consult the dealer or an experienced radio/TV technician for help.

Changes or modifications not expressly approved by Bose Corporation could void the user's authority to operate this equipment.

This device complies with part 15 of the FCC Rules. Operation is subject to the following two conditions: (1) This device may not cause harmful interference, and (2) this device must accept any interference received, including interference that may cause undesired operation.

This device complies with FCC and Industry exposure limits set forth for general population. This transmitter must not be co-located or operating in conjunction with any other antenna or transmitter.

Input Rating: 5V ____ 1A



Date of Manufacture: The eighth digit in the serial number indicates the year of manufacture; "8" is 2008 or 2018.

Android, Google Play and the Google Play logo are trademarks of Google Inc.

Apple, the Apple logo, iPad, iPhone and iPod are trademarks of Apple Inc., registered in the U.S. and other countries. The trademark "iPhone" is used in Japan with a license from Aiphone K.K. App Store is a service mark of Apple Inc.

The *Bluetooth*^{*} word mark and logos are registered trademarks owned by Bluetooth SIG, Inc. and any use of such marks by Bose Corporation is under license.

Use of the Made for Apple badge means that an accessory has been designed to connect specifically to the Apple product(s) identified in the badge, and has been certified by the developer to meet Apple performance standards. Apple is not responsible for the operation of this device or its compliance with safety and regulatory standards.

©2018 Bose Corporation. No part of this work may be reproduced, modified, distributed or otherwise used without prior written permission.

Warranty Information

This product is covered by a limited warranty from Bose. For warranty details, visit global.Bose.com/warranty



hearphones.bose.com/support Bose customer service: 800-761-2673

> ©2018 Bose Corporation, The Mountain, Framingham, MA 01701-9168 USA AM798809-0040 Rev. 00